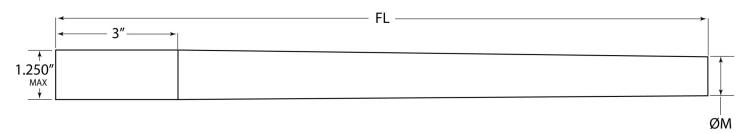


CONTOURED BLANK PROFILE OPTIONS

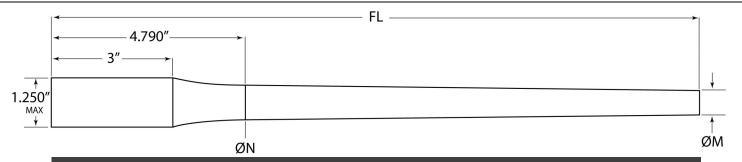
V1.00 PUBLISHED 7/31/2019

TAPERED



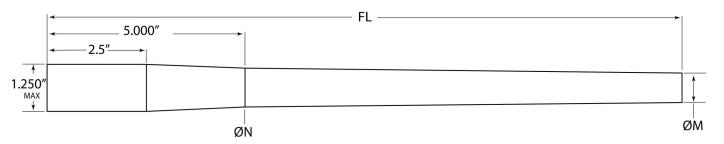
#	CONTOUR	FINISH LENGTH (FL)	MUZZLE DIA. (ØM)	APPROX. WEIGHT	FLUTING AVAILABILITY
-	STRAIGHT	Up to 31"	Up to 1.250"	N/A	All Calibers
#1	BULL	Up to 31"	1.000"	7.5 # @ 28"	All Calibers
#2	MTU	Up to 31"	0.920"	7.0 # @ 28"	All Calibers
#3	HEAVY TARGET	Up to 31"	0.875"	6.5 # @ 26"	All Calibers
#4	STANDARD TARGET	Up to 31"	0.820"	6.0 # @ 26"	Up to 7mm
#5	LIGHT TARGET	Up to 31"	0.750"	5.75 # @ 26"	Up to 7mm

SPORTER



#	CONTOUR	FINISH LENGTH (FL)	NECK DIA. (Ø N)	MUZZLE DIA. (ØM)	APPROX. WEIGHT	FLUTING AVAILABILITY
#6	BULL SPORTER	Up to 27"	0.900"	0.700"	4.0 # @ 26"	Up to 30 Cal
#7	HEAVY SPORTER	Up to 27"	0.870"	0.670"	3.75 # @ 26"	Up to 270 Cal
#8	MEDIUM SPORTER	Up to 27"	0.830"	0.630"	3.5 # @ 26"	Up to 6mm
#9	STANDARD SPORTER	Up to 27"	0.800"	0.600"	3.25 # @ 26"	Up to 22 Cal

PALMA



#	CONTOUR	FINISH LENGTH (FL)	NECK DIA. (Ø N)	MUZZLE DIA. (ØM)	APPROX. WEIGHT	FLUTING AVAILABILITY
#10	HEAVY PALMA	Up to 31"	1.000"	0.900"	6.50 # @ 30"	All Calibers
#11	STANDARD PALMA	Up to 31"	0.900"	0.800"	5.0 # @ 30"	Not Available
#12	LIGHT PALMA	Up to 31"	0.900"	0.750"	4.75 # @ 30"	Not Available